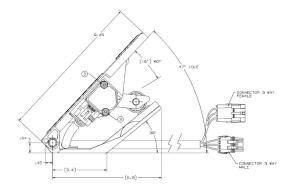
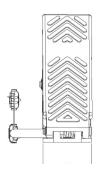



Orscheln Products Electronic Throttle Controls

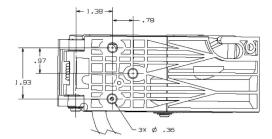


Orscheln Products Electronic Throttle Pedals deliver a precise signal that interacts with the engine's electronic fuel management systems. The fast-reacting pedal provides smooth driver operation and features a durable, longer-life programmable Hall Effect sensor. Polymer components create a lightweight pedal, as much as half the weight of current pedals in the marketplace. Quality testing ensures reliability and durability.









Specifications for Orscheln Electronic Foot Pedal

Functional

Actuation Force applied perpendicular to the treadle surface and at a point 7.4 inches (160mm) from the centerline of the pivot access.

Intial Movement > 2 lbs. (9 N)Full Throttle < 11.5 lbs. (51 N)Rotational Angle $16-20^{\circ}$

Weight

Weight of Pedal 1.0 lbs. (.46 Kg)

Validation

Full Stroke Cycles 10 Million

Fully Environmentally Tested

EMC Tested to 150 V/m

100% End-of-the-Line Testing on All Assemblies

Electrical Specifications

Progammable Hall Effect Sensor

Dual Analog or PWM